

LEADING THE WAY

# VEKLURY<sup>®</sup> USE AND MORTALITY OUTCOMES IN PATIENTS HOSPITALIZED FOR COVID-19



Results are from studies of patients hospitalized with COVID-19<sup>1-5</sup>

**ACTT-1:** pivotal phase 3 clinical trial conducted by the NIH

**SOLIDARITY:** international, randomized clinical trial conducted by the World Health Organization (WHO) **Real-world data:** large retrospective analysis published in *Open Forum Infectious Diseases* 

# **INDICATION**

VEKLURY is indicated for the treatment of COVID-19 in adults and pediatric patients (birth to <18 years of age weighing  $\geq$ 1.5 kg), who are:

- Hospitalized, or
- Not hospitalized, have mild-to-moderate COVID-19, and are at high risk for progression to severe COVID-19, including hospitalization or death.

# **IMPORTANT SAFETY INFORMATION**

# Contraindication

• VEKLURY is contraindicated in patients with a history of clinically significant hypersensitivity reactions to VEKLURY or any of its components.



# **VEKLURY** reduced recovery time in patients hospitalized with COVID-19<sup>1</sup>

## In the ACTT-1 overall study population, patients experienced



Median 10 days to recovery with VEKLURY (n=541) vs 15 days with placebo (n=521); recovery rate ratio: 1.29 (95% CI, 1.12 to 1.49), P < 0.001

• The primary endpoint was time to recovery within 29 days after randomization, based on an 8-point ordinal scale

### Adverse reaction frequency was comparable between VEKLURY and placebo

 All adverse reactions (ARs), Grades ≥3: 41 (8%) with VEKLURY vs 46 (9%) with placebo; serious ARs: 2 (0.4%)\* vs 3 (0.6%); ARs leading to treatment discontinuation: 11 (2%)<sup>+</sup> vs 15 (3%)

**Study design:** ACTT-1 was a randomized, double-blind, placebo-controlled, phase 3 clinical trial in hospitalized adult patients with confirmed SARS-CoV-2 infection and mild, moderate, or severe COVID-19, who received VEKLURY (n=541) or placebo (n=521) for up to 10 days. Recovery was defined as patients who were no longer hospitalized or hospitalized but no longer required ongoing medical care for COVID-19.

\*Seizure (n=1), infusion-related reaction (n=1).

<sup>+</sup>Seizure (n=1), infusion-related reaction (n=1), transaminases increased (n=3), ALT increased and AST increased (n=1), GFR decreased (n=2), acute kidney injury (n=3).

# **IMPORTANT SAFETY INFORMATION** (cont'd)

#### Warnings and precautions

- Hypersensitivity, including infusion-related and anaphylactic reactions: Hypersensitivity, including infusion-related and anaphylactic reactions, has been observed during and following administration of VEKLURY; most reactions occurred within 1 hour. Monitor patients during infusion and observe for at least 1 hour after infusion is complete for signs and symptoms of hypersensitivity as clinically appropriate. Symptoms may include hypotension, hypertension, tachycardia, bradycardia, hypoxia, fever, dyspnea, wheezing, angioedema, rash, nausea, diaphoresis, and shivering. Slower infusion rates (maximum infusion time of up to 120 minutes) can potentially prevent these reactions. If a severe infusion-related hypersensitivity reaction occurs, immediately discontinue VEKLURY and initiate appropriate treatment (see Contraindications).
- Increased risk of transaminase elevations: Transaminase elevations have been observed in healthy volunteers and in patients with COVID-19 who received VEKLURY; these elevations have also been reported as a clinical feature of COVID-19. Perform hepatic laboratory testing in all patients (see Dosage and administration). Consider discontinuing VEKLURY if ALT levels increase to >10x ULN. Discontinue VEKLURY if ALT elevation is accompanied by signs or symptoms of liver inflammation.
- Risk of reduced antiviral activity when coadministered with chloroquine or hydroxychloroquine: Coadministration of VEKLURY with chloroquine phosphate or hydroxychloroquine sulfate is not recommended based on data from cell culture experiments, demonstrating potential antagonism, which may lead to a decrease in the antiviral activity of VEKLURY.

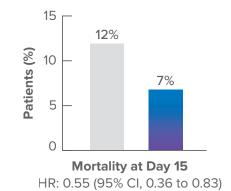


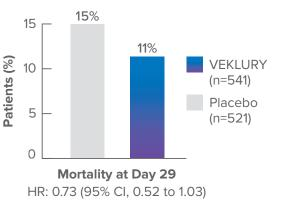
# Mortality outcomes in the ACTT-1 study<sup>1,2</sup>

# Mortality at Day 29 was a prespecified secondary endpoint

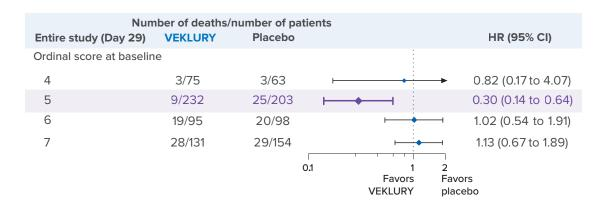
Results in the overall population at Day 29 were not statistically significant.

 The ACTT-1 study was not powered to evaluate a difference in mortality in the overall population





# Mortality rates by ordinal scale at Day 29, a post hoc subgroup analysis<sup>1,2,6</sup>



VEKLURY reduced mortality rates at Day 29 in patients on low-flow oxygen at baseline by **70% vs placebo**; HR: 0.30 (95% Cl, 0.14 to 0.64)

- No difference was demonstrated in the other baseline oxygen status subgroups
- There was no adjustment to control for multiple testing in this post hoc analysis

# **IMPORTANT SAFETY INFORMATION** (cont'd)

#### **Adverse reactions**

- The most common adverse reaction ( $\geq$ 5% all grades) was nausea.
- The most common lab abnormalities ( $\geq$ 5% all grades) were increases in ALT and AST.

### Please see additional Important Safety Information within and full Prescribing Information.

HR=hazard ratio.



# Mortality outcomes in the SOLIDARITY trial<sup>3</sup>

# VEKLURY reduced mortality in patients on supplemental oxygen in SOLIDARITY



relative risk reduction in mortality was observed in the combined analysis of patients on low- and high-flow oxygen at baseline vs the control arm

• 14.6% with VEKLURY vs 16.3% in the control arm; rate ratio: 0.87 (95% CI, 0.76 to 0.99), P = 0.03; n=5839

Mortality in the overall population was 14.5% with VEKLURY vs 15.6% in the control arm, which was not statistically significant; rate ratio: 0.91 (95% Cl, 0.82 to 1.02), *P* = 0.12

The **WHO SOLIDARITY** trial was an open-label, multicenter, randomized clinical trial that was conducted in 35 countries and enrolled consenting adults (aged  $\geq$ 18 years) recently hospitalized with, in the view of their doctor, definite COVID-19.

#### Study design for the VEKLURY arm of SOLIDARITY

The study included 8275 patients who were randomized (1:1) to either receive VEKLURY (n=4146) or to its control (n=4129).<sup>‡</sup> Patients in the VEKLURY arm received a single loading dose of VEKLURY 200 mg IV on Day 1 followed by once-daily maintenance doses of VEKLURY 100 mg IV for up to 9 days unless discharged earlier.

The **primary outcome** was in-hospital mortality, overall, and subdivided by disease. Severity was defined as no oxygen at entry, on oxygen at entry, or already ventilated.<sup>§</sup>

<sup>1</sup>All patients were to receive the local standard of care, in addition to any study drugs. Participants were randomly allocated, in equal proportions between the locally available options, to receive whichever of the 4 study drugs (lopinavir, hydroxychloroquine, IFN-β1a, or VEKLURY) were locally available at that time or no study drug (controls).

<sup>§</sup>The nonventilated supplemental oxygen subgroup comprised the low- and high-flow oxygen subgroups.

# **IMPORTANT SAFETY INFORMATION** (cont'd)

#### **Dosage and administration**

 Administration should take place under conditions where management of severe hypersensitivity reactions, such as anaphylaxis, is possible.

#### Treatment duration:

- For patients who are hospitalized, VEKLURY should be initiated as soon as possible after diagnosis of symptomatic COVID-19.
- For patients who are hospitalized and do not require invasive mechanical ventilation and/or ECMO, the recommended treatment duration is 5 days. If a patient does not demonstrate clinical improvement, treatment may be extended up to 5 additional days, for a total treatment duration of up to 10 days.



# Real-world mortality outcomes in patients treated with VEKLURY across variant periods and oxygen subgroups

A large, real-world, retrospective, comparative effectiveness study examined all-cause in-hospital mortality in adult patients (≥18 years of age) who were treated with VEKLURY vs those not treated with VEKLURY across variant periods pre-Delta (12/2020-4/2021), Delta (5/2021-11/2021), and Omicron (12/2021-4/2022). The study period was from December 2020 to April 2022, which covered the pre-BA4/5 variant period.<sup>4,5,7</sup>



### **Primary outcomes**

The primary outcome was 14-day and 28-day all-cause in-hospital mortality (defined as a discharge status of "expired" or "hospice").4,5,7

- VEKLURY-assigned patients received at least 1 dose of VEKLURY within 2 days of hospitalization<sup>4,5,11</sup>
- Analyses performed based on the supplemental oxygen requirements upon admission and by variant period<sup>4,5,7</sup>
- This study was sponsored by Gilead Sciences, Inc.<sup>4,5,7</sup>

<u> </u>				
$\checkmark$				
$\equiv$				
—				

## Data source<sup>4,5,7</sup>

PINC AI<sup>™</sup> Healthcare Database: This US hospital-based, service-level, all-payer (including commercial, Medicare, Medicaid, and other payers) database covered approximately 25% of all US hospitalizations across 48 states.

- 5	7
	E
	E
	F

## Study population<sup>7</sup>

- 213,264 patient records with a primary COVID-19 diagnosis were analyzed
- 164,791 VEKLURY patients were matched to 48,473 non-VEKLURY patients (equivalent to 164,791 based on 1:1 matching with replacement) using preferential same-hospital matching.<sup>1</sup> Postmatching, groups were balanced across baseline supplemental oxygen and variant periods

Key fac	tors that	were	matched	included:
---------	-----------	------	---------	-----------

- Age
- Race
- Comorbidities
- Variant period

- Gender
- Ethnicity
- Hospital characteristics
- Concomitant COVID-19 medications<sup>#</sup>

Refer to the Dosage and Administration section of the full Prescribing Information for dosage recommendations.

<sup>1</sup>If unmatched within the same hospital, patients were matched with other patients of the same age group, supplemental oxygenation status, and 2- to 3-month blocks of admission month from another hospital of the same bed-size category.

<sup>#</sup>Other treatments administered at baseline for patients (across both study arms) included anticoagulants, corticosteroids, convalescent plasma, tocilizumab, and baricitinib.

# **IMPORTANT SAFETY INFORMATION** (cont'd)

# **Dosage and administration** (cont'd)

# Treatment duration (cont'd):

- For patients who are hospitalized and require invasive mechanical ventilation and/or ECMO, the recommended total treatment duration is 10 days.



# Real-world mortality outcomes in patients treated with VEKLURY across variant periods and oxygen subgroups (cont'd)

### SELECT STUDY POPULATION CHARACTERISTICS

### Before matching, compared to non-VEKLURY patients<sup>7</sup>

- VEKLURY patients were younger (46% vs 57% aged ≥65 years)
- VEKLURY patients had lower rates of:
  - Cardiovascular disease (74% vs 83%)
  - Diabetes (38% vs 41%)
  - Renal disease (15% vs 30%)
  - Immunocompromised conditions (23% vs 37%)

(40% vs 32%) • VEKLURY patients were less likely to have/be on:

VEKLURY patients had a higher rate of obesity

- NSOc (36% vs 48%)
- IMV/ECMO (3% vs 4%)

## **Study considerations**

Real-world studies should be interpreted based on the type and size of the source datasets and the methodologies used in order to mitigate potential confounding or bias. Real-world data should be considered in the context of all available data; results may vary between real-world studies.

# Strengths4,5

- · Large sample size from a multicenter database across variant periods
- Primary diagnosis for hospitalization was COVID-19
- Matching accounted for key factors

## Limitations<sup>4,5</sup>

- Potential for residual confounding due to unmeasured variables, including differences in groups that could not be accounted for
- The analysis did not account for the following information that was not in the database: time from symptom onset, infecting viral lineages, and prehospital care such as other treatments
- Due to the absence of billing charges for supplemental oxygen, some patients who received supplemental oxygen could be misclassified as NSOc

# **IMPORTANT SAFETY INFORMATION** (cont'd)

#### Dosage and administration (cont'd)

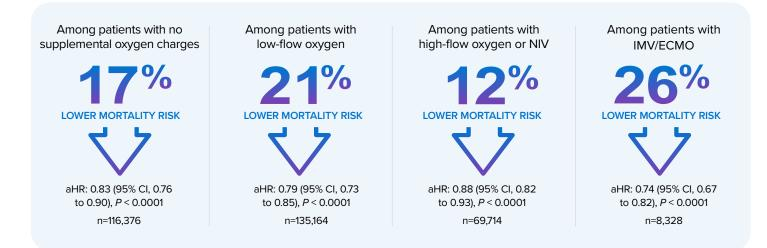
- Treatment duration (cont'd):
- For patients who are **not hospitalized**, diagnosed with mild-to-moderate COVID-19, and are at high risk for progression to severe COVID-19, including hospitalization or death, the recommended total treatment duration is 3 days. VEKLURY should be initiated as soon as possible after diagnosis of symptomatic COVID-19 and within 7 days of symptom onset for outpatient use.
- **Testing prior to and during treatment:** Perform hepatic laboratory and prothrombin time testing prior to initiating VEKLURY and during use as clinically appropriate.
- **Renal impairment:** No dosage adjustment of VEKLURY is recommended in patients with any degree of renal impairment, including patients on dialysis. VEKLURY may be administered without regard to the timing of dialysis.



**Real-world study** 

# Patients treated early with VEKLURY had significantly reduced mortality across all oxygen subgroups<sup>4,5</sup>

# Mortality reduction at Day 28: VEKLURY (within 2 days of admission) vs matched controls (December 2020–April 2022)



Significantly lower mortality was observed with patients who were treated with VEKLURY within 2 days of admission for all supplemental oxygen requirements across multiple variant periods vs matched controls who did not receive VEKLURY during hospitalization.

"...[VEKLURY] should be administered as soon as possible in patients hospitalized for COVID-19 to prevent progression to severe or critical disease."

- Mozaffari E, et al. Open Forum Infect Dis. 2023;10(10):1-12.

# View the Open Forum Infectious Diseases publications

MORTALITY OUTCOMES IN PATIENTS NOT REQUIRING SUPPLEMENTAL O<sub>2</sub> MORTALITY OUTCOMES IN PATIENTS REQUIRING SUPPLEMENTAL O,

# **IMPORTANT SAFETY INFORMATION** (cont'd)

#### **Pregnancy and lactation**

 Pregnancy: Available clinical trial data for VEKLURY in pregnant women have not identified a drug-associated risk of major birth defects, miscarriage, or adverse maternal or fetal outcomes following second- and third-trimester exposure. There are insufficient data to evaluate the risk of VEKLURY exposure during the first trimester. Maternal and fetal risks are associated with untreated COVID-19 in pregnancy.



**Real-world study** 

# Across multiple variant periods, patients treated with VEKLURY had significantly reduced mortality<sup>4,5</sup>

28-day mortality outcomes observed with VEKLURY across baseline supplemental oxygen requirements and variant periods (December 2020–April 2022)

	Number of patient	s	aHR (95% CI)	<i>P</i> value
Overall cohort				
No supplemental oxygen charges	116,376	⊢•-1	0.83 (0.76 to 0.90)	< 0.0001
Low-flow oxygen	135,164	⊢•-1	0.79 (0.73 to 0.85)	< 0.0001
High-flow oxygen or NIV	69,714	<b>⊢</b> •-1	0.88 (0.82 to 0.93)	< 0.0001
IMV/ECMO	8,328	⊢•1	0.74 (0.67 to 0.82)	< 0.0001
Omicron				
No supplemental oxygen charges	24,154	<b>⊢</b> •–-1	0.76 (0.68 to 0.86)	< 0.0001
Low-flow oxygen	24,616	<b>⊢</b> ♣–1	0.74 (0.66 to 0.82)	< 0.0001
High-flow oxygen or NIV	15,062	<b>⊢←</b> ⊣	0.84 (0.76 to 0.93)	0.0012
IMV/ECMO	2,020	<b>⊢</b> •−−1	0.71 (0.61 to 0.83)	< 0.0001
Delta				
No supplemental oxygen charges	45,598	<b>⊢</b> →i	0.87 (0.77 to 0.99)	0.0274
Low-flow oxygen	57,638	<b>⊢</b> •−1	0.81 (0.73 to 0.90)	< 0.0001
High-flow oxygen or NIV	30,332	<b>⊢</b> •−1	0.89 (0.82 to 0.97)	0.0072
IMV/ECMO	3,530	<b>⊢</b> →I	0.81 (0.69 to 0.95)	0.0104
Pre-Delta				
No supplemental oxygen charges	46,624	<b>⊢</b> •−−1	0.83 (0.72 to 0.96)	0.0099
Low-flow oxygen	52,910	⊢-◆1	0.79 (0.70 to 0.90)	0.0002
High-flow oxygen or NIV	24,320	<b>⊢</b> •−−−1	0.88 (0.80 to 0.98)	0.0198
IMV/ECMO	2,778	⊢-•1	0.69 (0.58 to 0.82)	< 0.0001
	0.4	0.6 0.8 1.	0 1.2	
	(given with	Favors VEKLURY in 2 days of admission)	Favors Non-VEKLURY	

**14-day mortality was also statistically significant for all supplemental oxygen requirements** across multiple variant periods. In patients treated with VEKLURY, the mortality risk was:

- 25% lower for those who did not receive supplemental oxygen; aHR: 0.75 (95% Cl, 0.68 to 0.83), *P* < 0.0001; n=116,376
- 28% lower for those on low-flow oxygen; aHR: 0.72 (95% Cl, 0.66 to 0.79), P < 0.0001; n=135,164</li>
- IMPORTANT SAFETY INFORMATION (cont'd)

## Pregnancy and lactation (cont'd)

• Lactation: VEKLURY can pass into breast milk. The developmental and health benefits of breastfeeding should be considered along with the mother's clinical need for VEKLURY and any potential adverse effects on the breastfed child from VEKLURY or from an underlying maternal condition. Breastfeeding individuals with COVID-19 should follow practices according to clinical guidelines to avoid exposing the infant to COVID-19.

- 17% lower for those on high-flow oxygen or NIV; aHR: 0.83 (95% CI, 0.77 to 0.89), P < 0.0001; n=69,714</li>
- 27% lower for those on IMV/ECMO; aHR: 0.73 (95% Cl, 0.65 to 0.82), P < 0.0001; n=8328</li>



# Start VEKLURY right away in your patients hospitalized with COVID-19



Gilead Sciences, Inc.; 07/2020 to 01/2024.

# INDICATION

VEKLURY is indicated for the treatment of COVID-19 in adults and pediatric patients (birth to <18 years of age weighing  $\geq$ 1.5 kg), who are:

- Hospitalized, or
- Not hospitalized, have mild-to-moderate COVID-19, and are at high risk for progression to severe COVID-19, including hospitalization or death.

# **IMPORTANT SAFETY INFORMATION**

#### Contraindication

• VEKLURY is contraindicated in patients with a history of clinically significant hypersensitivity reactions to VEKLURY or any of its components.

# Please see full Prescribing Information for VEKLURY.

References: 1. VEKLURY. Prescribing Information. Gilead Sciences, Inc.; 2025. 2. Beigel JH, Tomashek KM, Dodd LE, et al; ACTT-1 Study Group Members. Remdesivir for the treatment of COVID-19 — final report. *N Engl J Med.* 2020;383(19):1813-1826. doi:10.1056/NEJMoa2007764 3. WHO Solidarity Trial Consortium. Remdesivir and three other drugs for hospitalised patients with COVID-19: final results of the WHO Solidarity randomised trial and updated meta-analyses. *Lancet.* 2022;399(10339):1941-1953. doi:10.1016/S0140-6736(22)00519-0 4. Mozaffari E, Chandak A, Gottlieb RL, et al. Remdesivir is associated with reduced mortality in COVID-19 patients requiring supplemental oxygen including invasive mechanical ventilation across SARS-CoV-2 variants. *Open Forum Infect Dis.* 2023;10(10):1-12. doi:10.1093/ofid/ofad482 5. Mozaffari E, Chandak A, Chima-Melton C, et al. Remdesivir is associated with reduced mortality in patients hospitalized for COVID-19 not requiring supplemental oxygen. *Open Forum Infect Dis.* 2024;0fae202. doi.org/10.1093/ofid/ofae202 6. Beigel JH, Tomashek KM, Dodd LE, et al; ACTT-1 Study Group Members. Remdesivir for the treatment of COVID-19 — final report. Supplementary appendix. *N Engl J Med.* 2020;383(19):1813-1826. Accessed March 3, 2025. https://www.nejm.org/doi/suppl/10.1056/NEJMoa2007764/suppl\_file/nejmoa2007764\_appendix.pdf 7. Mozaffari E, Chandak A, Gottlieb RL, et al. Remdesivir reduces mortality in hospitalized COVID-19 patients across variant eras. Poster presented at: 30th Conference on Retroviruses and Opportunistic Infections; February 19-22, 2023; Seattle, WA; poster 556. **8.** Data on file; July 2020 to January 2024. Gilead Sciences, Inc.



VEKLURY, the VEKLURY Logo, GILEAD, and the GILEAD Logo are trademarks of Gilead Sciences, Inc., or its related companies. All other marks referenced herein are the property of their respective owners.

© 2025 Gilead Sciences, Inc. 333 Lakeside Drive, Foster City, CA 94404. All rights reserved. US-VKYP-0792 03/25